

### Acute Care Patient Bedside Telemetry Monitor Datastream Processing, Visualization, and Querying with Splunk: A Tale in Carts

Leo Kobayashi MD FACEP | Associate Professor Derek L. Merck PhD | Director

September 26, 2017 | Washington, DC

### **Forward-Looking Statements**

During the course of this presentation, we may make forward-looking statements regarding future events or the expected performance of the company. We caution you that such statements reflect our current expectations and estimates based on factors currently known to us and that actual events or results could differ materially. For important factors that may cause actual results to differ from those contained in our forward-looking statements, please review our filings with the SEC.

The forward-looking statements made in this presentation are being made as of the time and date of its live presentation. If reviewed after its live presentation, this presentation may not contain current or accurate information. We do not assume any obligation to update any forward looking statements we may make. In addition, any information about our roadmap outlines our general product direction and is subject to change at any time without notice. It is for informational purposes only and shall not be incorporated into any contract or other commitment. Splunk undertakes no obligation either to develop the features or functionality described or to include any such feature or functionality in a future release.

Splunk, Splunk>, Listen to Your Data, The Engine for Machine Data, Splunk Cloud, Splunk Light and SPL are trademarks and registered trademarks of Splunk Inc. in the United States and other countries. All other brand names, product names, or trademarks belong to their respective owners. © 2017 Splunk Inc. All rights reserved.

.screen?product\_id=FL-DSH-01&JSE

splun

### **Investigator Disclosures**

- Funding Support:
  - Agency for Healthcare Research and Quality (AHRQ) R18
- ► In-kind Support:
  - Dept. of Diagnostic Imaging, Alpert Medical School of Brown University
  - Dept. of Emergency Medicine, Alpert Medical School of Brown University
  - Lifespan / Rhode Island Hospital
  - Splunk for Good, Splunk
- No financial conflicts of interest to disclose. Any opinions, findings and conclusions or recommendations expressed in this material are those of the speaker and do not necessarily reflect the views of their institutions, departments, centers or other funding sources / sponsors.

### Framework

Parallel Simulated Systems / Clinical Environment Engineering

- Bedside clinical informatics systems research

- Setting
  - TESTPILOT
  - SimCode
  - CIRRUS
  - CREW
  - ASCENT AED
  - STORM


- Methods
  - ARGUS
  - Existing approaches
  - BIRDSS-I

- Results
  - PERSEUS
    - MeTeOR

- Next Steps
  - Machine learning
  - NAViGATOR







# Cart #1: Setting

Pre-pre-Splunk



#### ► RIH

care areas' capacity

resuscitative processes.

for

emergent

#### "Can we use simulation to test a new ER before it opens?"

. '48:10: [10//jan 18:10:57:153] "GET /category.screen?category\_id=GIFTS&JSESSIONID=SOISL4FF18ADFF10 HTTP 1.1" 404 720 "http://buttercup-shopping.com/cart.do?action=view&itemId=ES7-6&p [10//jan 18:10:57:123] "GET /category.screen?category\_id=GIFTS&JSESSIONID=SOISL4FF18ADFF10 HTTP 1.1" 404 322 "http://buttercup-shopping.com/cart.do?action=butterstategory Juc CLR 1.1.4322)" 408 [GET /product.screen?product\_id=FLF3&JSESSIONID=SOISL4FF18ADFF10 HTTP 1.1" 404 322 "http://buttercup-shopping.com/cart.do?action=butterstategory ing\_id=Rp\_L1.4322)" 408 [GET /oldlink?item\_id=EST-36BJSESSIONID=SOISL4FF18ADFF10 HTTP 1.1" 200 Jais="http://buttercup-shopping.com/cart.do?action=butterstategory.id=GIFTS&JSESSIONID=SOISSIONI



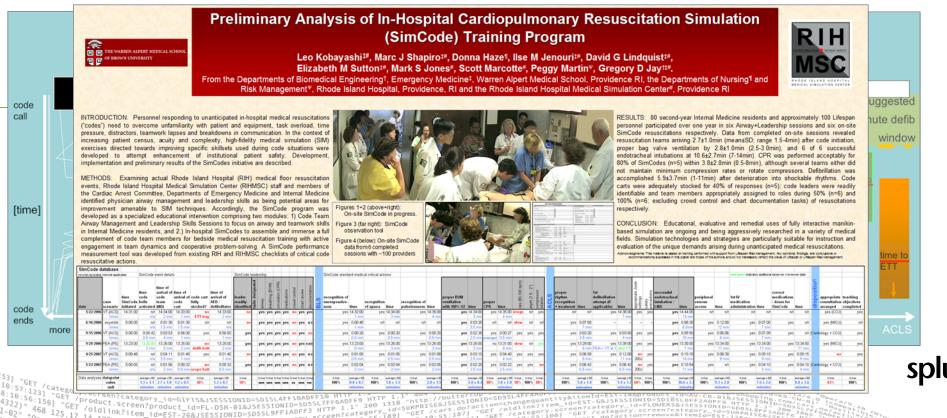
http://www.screen/category.screen/category.sproduct\_id= com/cart.do?action=purchase&itemid=Est\_id= com/cart.do?action=purchase&itemid=Est\_id= :com/cart.do?action=purchaseproduct\_id=Av\_con\_cup-shopp=id :AADFF7 HTTP 1.1" 200 2423 "http://buttg/G&product"

splunk>



#### ► RIH

- "Can we use simulation to test a new ER before it opens?"
  - TESTPILOT
- "Can we use simulation to see what happens during a hospital code?"
  - SimCode





Yes.


#### ► RIH

• "Can we use simulation to test a new ER before it opens?"

category\_id=GIFTS&JSESSIONID=SD19 product.screen?product\_id=FL-DSH-01&JSESSIONID=SD5

/oldlink?item

- TESTPILOT
- "Can we use simulation to see what happens during a hospital code?"
  - SimCode
- "Why is CPR universally bad?"










#### ► RIH

- "Can we use simulation to test a new ER before it opens?"
  - TESTPILOT
- "Can we use simulation to see what happens during a hospital code?" Yes(!)
  - SimCode
- "Why is CPR universally bad?"
  - "It could be the instructors?"
  - "Maybe we need more people to do CPR?"





Maybe(!)

Yes.

Yes.

Maybe(!)

Maybe.

splunk

## Setting


#### ► RIH

- "Can we use simulation to test a new ER before it opens?"
  - TESTPILOT
- "Can we use simulation to see what happens during a hospital code?" Yes(!)
  - SimCode
- "Why is CPR universally bad?"
  - "It could be the instructors?"
  - "Maybe we need more people to do CPR?" CREW
  - "What happens if you use AEDs?"



#### ► RIH

- "Can we use simulation to test a new ER before it opens?"
  - TESTPILOT
- "Can we use simulation to see what happens during a hospital code?" Yes(!)
  - SimCode
- "Why is CPR universally bad?"
  - "It could be the instructors?"
  - "Maybe we need more people to do CPR?" CREW
  - "What happens if you use AEDs?"
    - ASCENT AED
  - "Ok, forget the people, let's make machines do the work."






Yes.

Maybe(!)

Maybe.

Maybe.



# Cart #2: Methods

#### **Pre-Splunk**



- "Catching the problem earlier"
  - Common pathways to (medical) code blue
    - Primary cardiac arrhythmic arrest (VF / VTach; bradycardia)
    - Hypoperfusive / hypotensive arrest
    - Hypoxic / hypercarbic arrest
- Systems in place
  - Continuous patient monitoring with central telemetry system

404 3322

- Alarm parameters
- Staff responsibilities
- Failures of systems in place
  - Failure to detect (accurately)
  - Failure to recognize (adequately)
  - Failure to respond (appropriately)

"GET /product.screen?category\_id=GIFTS&JSESSIONID=SD1SL4FF10ADFF10 HTTP 1.1 ".1" 5] "GET /product.screen?product\_id=FL-DSH-01&JSESSIONID=SD5SL7FF6ADFF9 HTTP 1.1 ".1" 1.2 [Contemported of the state of "GET /oldlink?item\_id=ET-26&JStontD=SDSSLOPF6ADFF9 HTTP 1.1" 200 1318 25.17 14



#### **National Patient Safety Goal on Alarm** Management

APPLICABLE TO HOSPITALS AND CRITICAL ACCESS HOSPITALS

Effective January 1, 2014

#### National Patient Safety Goal (NPSG)

#### NPSG.06.01.01

Improve the safety of clinical alarm systems.

#### Rationale for NPSG.06.01.01

Clinical alarm systems are intended to alert caregivers of potential patient problems, but if they are not properly managed, they can compromise patient safety. This is a multifaceted problem. In some situations, individual alarm signals are difficult to detect. At the same time, many patient care areas have numerous alarm signals and the resulting noise and displayed information tends to desensitize staff and cause them to miss or ignore alarm signals or even disable them. Other issues associated with effective clinical alarm system management include too many devices with alarms, default settings that are not at an actionable level, and alarm limits that are too narrow. These issues vary greatly among hospitals and even within different units in a single hospital.

There is general agreement that this is an important safety issue. Universal solutions have yet to be identified, but it is important for a hospital to understand its own situation and to develop a systematic, coordinated approach to clinical alarm system management. Standardization contributes to safe alarm system management, but it is recognized that solutions may have to be customized for specific clinical units, groups of patients, or individual patients. This NPSG focuses on managing clinical alarm systems that have the most direct relationship to patient safety. As alarm system management solutions are identified, this NPSG will be updated to reflect best practices.\*

Additional information on alarm safety can be found on the AAMI website http://www.aami.org/htsi/alarms/ Also, the ECRI Institute has identified alarm hazards as one of the top technology hazards for 2013; more information on this hazard list can be found at http://www.ecri.org/Forms/Pages Alarm\_Safety\_Resource.aspx.

#### Elements of Performance for NPSG.06.01.01

- A 1. As of July 1, 2014, leaders establish alarm system safety as a [critical access] hospital priority.
- A 2. During 2014, identify the most important alarm signals to manage based on the following:
  - Input from the medical staff and clinical departments
  - Risk to patients if the alarm signal is not attended to or if it malfunctions
  - Whether specific alarm signals are needed or unnecessarily contribute to alarm noise and alarm fatique
  - Potential for patient harm based on internal incident history
  - Published best practices and guidelines (For more information on managing medical equipmen risks, refer to Standard EC.02.04.01.)
- A 3. As of January 1, 2016, establish policies and procedures for managing the alarms identified in EP 2 above that, at a minimum, address the following: R
  - · Clinically appropriate settings for alarm signals
  - When alarm signals can be disabled
  - When alarm parameters can be changed Who in the organization has the authority to set alarm parameters
  - Who in the organization has the authority to change alarm parameters
  - · Who in the organization has the authority to set alarm parameters to "off"
- Monitoring and responding to alarm signals · Checking individual alarm signals for accurate set
- tings, proper operation, and detectability (For more information, refer to Standard EC.02.04.03)
- C 4. As of January 1, 2016, educate staff and licensed independent practitioners about the purpose and proper operation of alarm systems for which they are responsible.



#### Research + Development Program Aims / Phases

- "To better understand the <u>alarm fatigue</u> resulting from existing bedside patient monitoring telemetry systems and create a <u>non-proprietary</u> mechanism to **augment** the <u>analysis and</u> <u>delivery of critical information to clinical providers</u>."
- "To comparatively evaluate the performance and utility of existing and experimental patient monitoring telemetry systems with <u>human factors engineering</u>, <u>simulation and patient tracer</u> <u>methods</u>."
- "To prepare and **disseminate** a <u>non-proprietary medical technology interface toolbox</u> for continued medical device and informatics research at the study institution and beyond."

- Research + Development (Phase 1; 2010-2012)
  - Existing systems
  - Intervention
  - Data access (middle layers)



#### Existing Systems (RIH ED, 2010)

- 100,000 adult census / year
- Patient monitor telemetry system
  - System as intended
    - HP/Philips telemetry system
    - Monitored spaces:
      - 12 critical care
      - 45 urgent care
      - 7 observation unit
    - Central stations:
      - 1 in critical care (hallway)
      - 3 in urgent care

Creen?product id=FL-DSH-01&JSE

- 1 in observation unit







#### Existing Systems (RIH ED, 2010)

- System in operation
  - 1 of 5 system PCs (A9-15) non-booting
  - All alarm speakers (actively) disconnected
  - No rhythm printers connected

creen?product id=FL-DSH-01&JSESSIONID

- Positioned at secluded non-clinical stations
- Used by <50% of attending ED clinicians...</li>
  - ...yet anecdotal reports of "saves.





#### Existing Systems (RIH ED, 2010)

Product.screen?product id=FL-DSH-01&JSESSIONID=SD5L7FF6ADFF2 /oldit.screen?product id=FL-DSH-01&JSESSIONID=SD5L7FF6ADFF2

• Accessible Real-time clinical Guidance through Updated Signals [ARGUS]





#### Existing Systems (RIH ED, 2010)

• <u>1</u> of 10 VT runs (HR 150 x 3min)

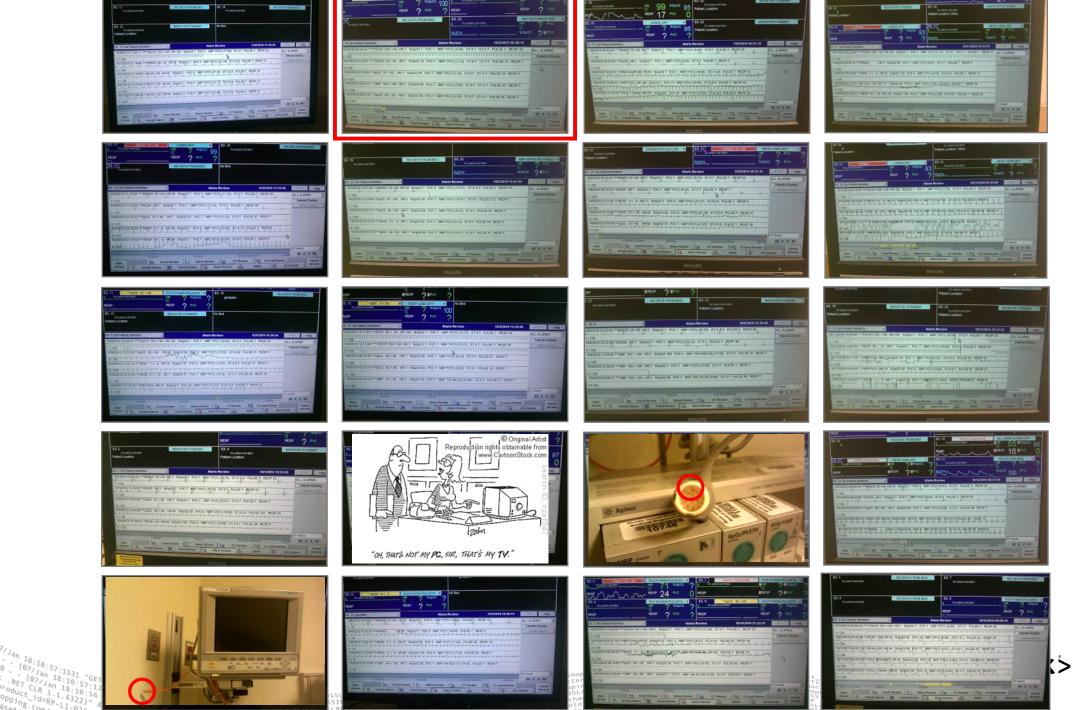
detected by providers

• <u>0</u> of 10 S.Brady (HR 20 x 3 min)

detected by providers

133] "GET /category.screen?category\_id=GIFTS&JSESSIONID=SDISL4FF10ADFF10 HTTP 1.1" 404 720 "http://buttercup-shopping.com/cart.dom/category.screen?category\_id=GIFTS&JSESSIONID=SDISL4FF10ADFF10 HTTP 1.1" 404 720 "http://buttercup-shopping.com/cart.dom/category.screen?category\_id=F2ADFF20 HTTP 1.1" 404 720 "http://buttercup-shopping.com/category.screen?category.id=F100HTTP 1.1" 404 720 "http://buttercup-shopping.com/category.id=F100HTTP 1.1" 404 720 #100HTTP 1





Rain Ing Const Rockers Int. Many Rockers (20 27: Rockers (20) 102.Lond Rockers House A, Arryth Aseres (20) Trend Rockers (2), Angl Rockers (2), Angl Rockers (2), Angl Rockers

shopping converting?

© 2017 SPLUNK INC.

.conf2017

ALCONTRACTOR

The East Review Carbon Review

An Deset Review 12. Were Review 20 Bit Review 19. Annu 19. Tokanal Mary Annue 20. Annue 19. Annue 19. Annue 19.

#### Intervention

- Improve relevance of telemetry system
  - Settings re-configuration, signal:noise
- Improve "visibility" of telemetry system
  - Monitors moved to clinician / RN stations
- Improve usability of telemetry system
  - Trackpad interface, routine maintenance
- Reduce workplace footprint of system
  - Low volume alerts
  - User-specified printing
- Increase userbase
  - User awareness + familiarity

System feature	Specific deficiencies identified in baseline system implementation	Experimental intervention implemented	HFE conceptual basis / evidence for intervention
	y / Usability		
Audibility	-Alarm speakers muted or non-functional	-Re-positioning of speakers to distributed telemetry display locations -Adjustment of alarm volumes for audible, less obtrusive notification	-Environment design -Equipment design + usability -Human-to-device interaction
General	-System PC components in	-Repositioning and updating of	-5S principles (sort,
function	disrepair (disconnected, physically-distressed and/or non-booting PCs)	system PC components in separate, secluded spaces -Coordination of institutional infrastructure for routine maintenance	straighten, sweep, standardize, sustain) -Equipment usability
Input	-Traditional keyboard and	-Placement of touchpad input	-Equipment design +
interface	mouse input devices suboptimal for limited workspace	devices at physician station telemetry displays and at nursing stations for intuitive interaction	usability -Human-to-device interaction
Visibility	-Telemetry displays located in peripheral areas (e.g., hallways, spaces for ED interpreting services)	-Re-positioning of central telemetry displays to physician stations -Installation of distributed telemetry large-screen displays at RN stations	-Environment design -Human-to-device interaction -Task design
Relevance /	Utility	·	
Clinical relevance General	-Poor signal noise ratio, with excessive false alarms resulting in "alarm fatigue" -Low yield of system access	-Resetting of alarm parameters to reduce false alarms, <i>i.e.</i> , "Red" alarms only for: - asystole > 4 sec - bradycardia < 40 bpm - tachycardia > 130 bpm - [VF] or [VT > 100 bpm] "Yellow" alarms for. - NSVT - NSVT - NOT - Ventricular thythm > 14 PVOs Additional vital sign alarms: - SBP > 200 mmHg - SBP > 200 mmHg - SBP < 90 mmHg - SpC < 85%	-ED administration and practice group input from MD and RN end-user Web surveys and small group discussions
utility	for clinical providers	charting workflow	-Task design
Userbase			
User awareness	-Widespread knowledge deficit of system presence, availability and features	-Announcement of study conduct and intervention at MD and RN meetings -Study simulation sessions	-Environment design -Operator selection
User	-Widespread knowledge	-Group in-servicing and on-shift	-Operator training
familiarity	deficit of system operation	in-servicing of MD's and RN's	





#### Intervention

Previous default alarm / threshold settings:

- Low blood pressure: ≤90 mmHg
- High blood pressure: ≥160 mmHg
- Low heart rate: ≤50 bpm
- High heart rate: ≥120 bpm
- Low pulse oximetry: ≤90%
- Respiratory alarms: apnea alarm ON, bradypnea alarm ON, tachypnea alarm ON

#### **Revised default settings**

- Low blood pressure: ≤90 mmHg (no change)
- High blood pressure: ≥200 mmHg

screen?product\_id=FL-DSH-01&JS

- Low heart rate: ≤40 bpm
- High heart rate: ≥130 bpm
- Low pulse oximetry: ≤89%
- Respiratory rate: apnea alarm OFF, bradypnea alarm OFF, tachypnea alarm OFF

(based on the expectation that apneic patients will quickly develop other vital sign abnormalities / arrhythmias).

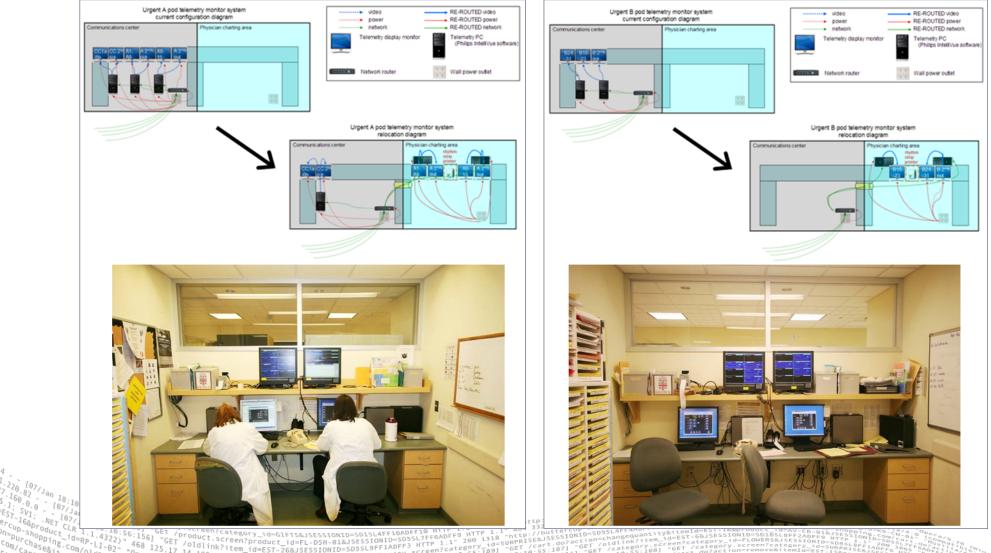


#### ► Intervention

107/ <sup>220</sup>. 82

Jan 18

107)



1.1.10:56:156] "GET / Det schedory\_id=GIFTS&15ESSIONID=SD15L4FF10ADFF30 HITE 1.1" and 3%LitterCub-sp33 RP\_L4322) "66] "GET /Oldiink?item\_id=GIFTS&15ESSIONID=SD14FF10ADFF30 HITE 1.1" 200 HITE //JSESIONID=SD15L (0.1.202" "0.6 125.17 14 "det schedory" de ST.26&JESSIONID=SD55L9FF10ADFF30 HITE 1.1" 200 de SURPRISEDET do2action=ch (0.1.202" "0.6 125.17 14 "det schedory" de ST.26&JESSIONID=SD55L9FF10ADFF30 HITE 1.1" 200 de SURPRISEDET do2action=ch "GET /cart.do?action=changequantit) "GET /cart.do?action=changequantit) Id=EST-6&JSESSIONID=SD16SL8FF 1d-FLOWERS&JSESSIONID n?category\_



#### ► Intervention



"d':le:57:153] "GET /Category.screen?category\_id=GIFTs&JSESSIONID=SDISL4FF10ADFF10 HTTP 1.1" 404 720 "http://buttercup-shopping.com/cart.do?action=view&itemId=EST-G&product\_id=st\_id



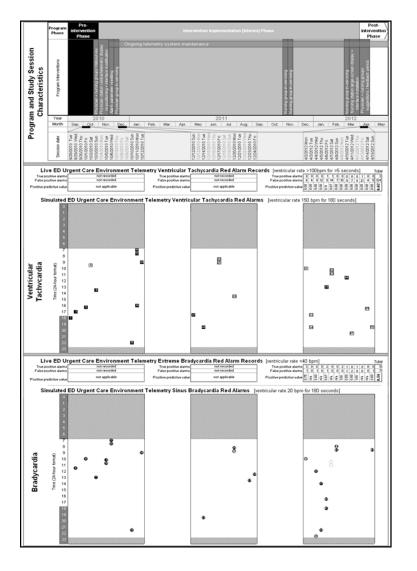
#### ▶ Post-intervention (RIH ED, 2012)

• <u>8</u> of 10 VT runs (HR 150 x 3min)

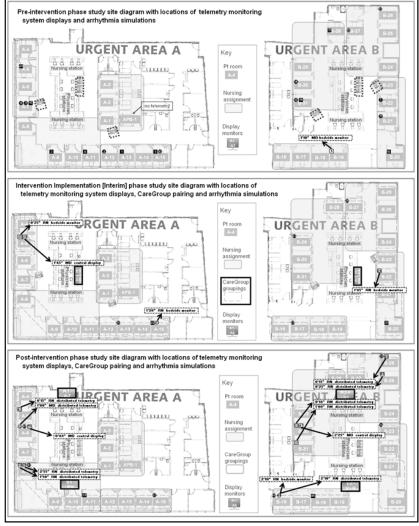
detected by providers

• <u>3</u> of 10 S.Brady (HR 20 x 3 min) detected by providers





10:57:153]



splunk'> .conf2017



shopping.com/cart.do?action=view&itemId=EST-ge

'48:10: 107/jan 18:10:57:153] "GET /category.screen?category\_id=GIFTS&JSESSIONID=SDISL4FF10ADFF10 HTTP 1.1" 404 720 "http://buttercup-shopping.com/cart.do?action=purchas & thend=Ess // 107/jan 18:10:57:123] "GET /product.screen?category\_id=GIFTS&JSESSIONID=SDISL4FF10ADFF10 HTTP 1.1" 404 720 "http://buttercup-shopping.com/cart.do?action=purchas & thend=Ess // 107/jan 18:10:55:150] "GET /product.screen?category\_id=GIFTS&JSESSIONID=SDISL4FF10ADFF10 HTTP 1.1" 404 720 "http://buttercup-shopping.com/cart.do?action=purchas & thend=Ess // 107/jan 18:10:55:150] "GET /product.screen?product\_id=GIFTS&JSESSIONID=SDISL4FF10ADFF10 HTTP 1.1" 404 720 "http://buttercup-shoppingFrADFF7 HTTP 1.1" 405 720 "http://buttercup-shoppingFrADF7 HTTP 1.1" 405 720 "htt

splunk

### **Methods**

#### ► ARGUS...

- Live environment, 2 week alarm sample dataset review
- VTach alarm PPV 0.02 (3 of 124)
- SBrady alarm PPV 0.56 (9 of 16)

#### Image: PERSEUS (Push Electronic Relay for Smart Alarms for End User Situational Awareness) !

#### Data access (middle layers)

- Existing systems
  - [Philips Research Data Export (RDE) \$20k]
  - BedMaster
  - ixTrend
  - Capsule
  - MediCollector

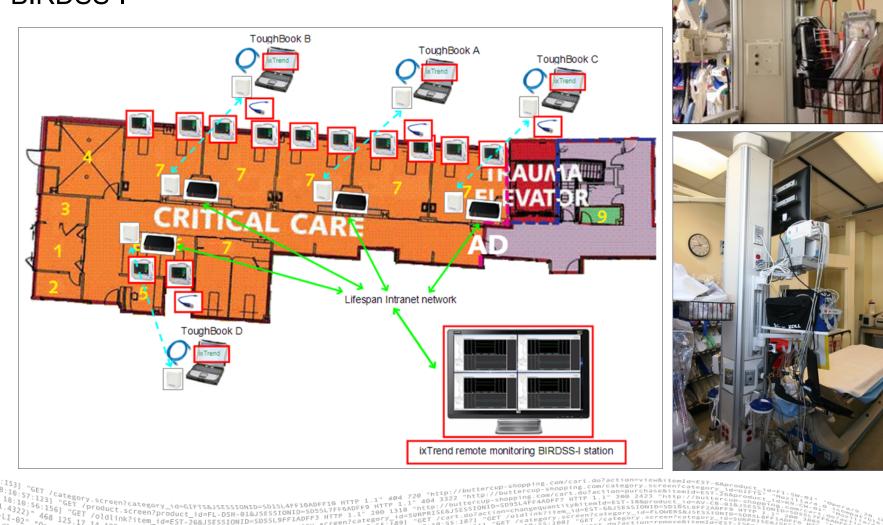
creen?product id=FL-DSH-01&JSE

- OpenICE

- 3k euros
- \$1.5k



- Data access (middle layers)
  - **BIRDSS-I**



netp:

SURPR1

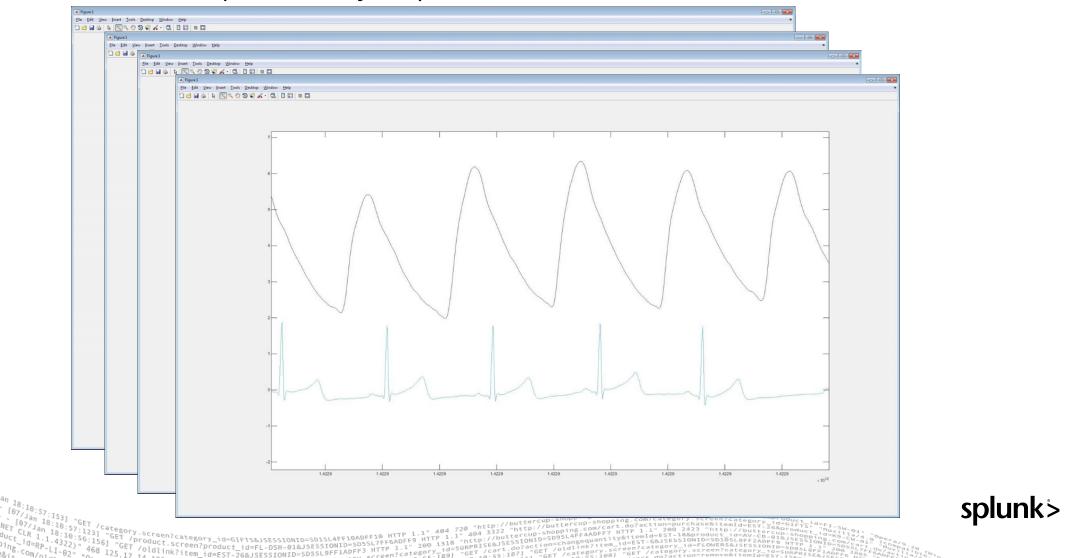
ISE&JSESSIONID



.conf2017

### **Methods**

#### • Data access (middle layers)





# Cart #3: Results

Splunk!




- Research + Development (Phase 2; 2012-2017)
  - Data acquisition (lower layers)
  - Data analytics

53] "GET /Category.screen?category\_id=GIFT5&JSESSIONID=SDISL4FF10ADFF10 HTTP 1.1" 404 720 "http://buttercup-shopping.com/cart.do?action=view&itemId=EST\_6&product\_id=rist=i



#### Data acquisition (lower layers)



/category

Data acquisition (lower layers)

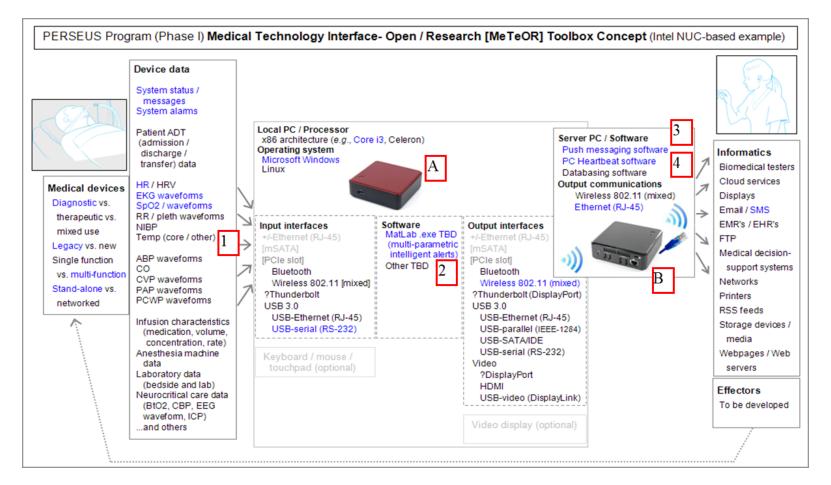
:123] "GET /product.screen?product\_id=GIFTS&JSESSIONID=SDISLAFF10ADFF10 HTTP 1.1 56:156] "GET /product.screen?product\_id=FL-DSH-01&JSESSIONID=SDSSL7F6ADFF0 HTTP 1.1 " 46p \_\_\_\_GET /01dlink=2:00 1318

404 720

404 3322

id=SURPRISE&JSESSIONIC

MeTeOR 





#### Data acquisition (lower layers)

MeTeOR 



http:



Data acquisition (lower layers)

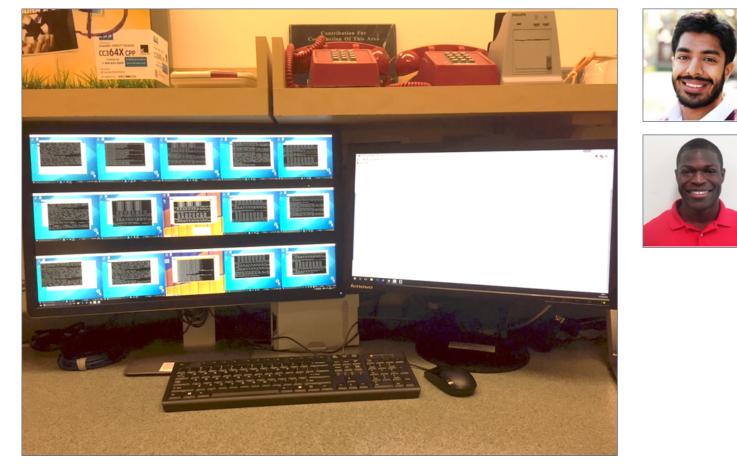
Creen?category\_id=GIFTS&JSESSIONID=SD1SL4FF10ADFF10 HTTP /product.Screen?product\_id=FL-DSH-01&JSESSIONID=SD1SLAFF10ADFF1 /oldipb3de

/oldlink?item

id=EST

26&JSESSIONID=SD5SL9FF1ADFF3 HTTP 1.1

MeTeOR 

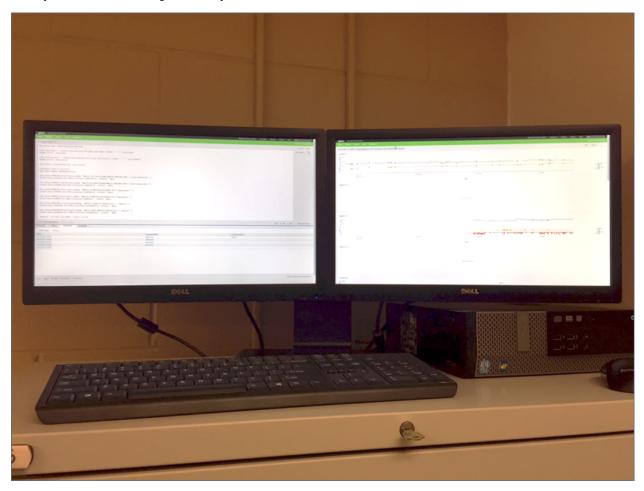


200 1318

splunk'> .conf2017

#### Data acquisition (lower layers)

• MeTeOR






ategory.screen?category\_id=GIFTS&JSESSIONID=SDISLAFF10ADFF10 HTTP 1.1" 404 720 "http://buttercup-shopping.com/cate\_com/scategory.screen?category.id=GIFTS&JSESSIONID=SDISLAFF10ADFF10 HTTP 1.1" 404 3322 "http://buttercup-shopping.com/cate\_doraction=burchased:itenId=EST-1260Product\_id=GIFTS&JSESSIONID=SDISLAFF10ADFF10 HTTP 1.1" 404 3322 "http://buttercup-shopping.com/category.id=GIFTS&JSESSIONID=SDISLAFF10ADFF10 HTTP 1.1" 404 3322 "http://buttercup-shopping.com/category.id=GIFTS&JSESSIONID=SDISLAFF10ADFF10 HTTP 1.1" 404 3322 "http://buttercup-shopping.com/category.id=GIFTS&JSESSIONID=SDISLAFF10ADFF10 HTTP 1.1" 404 3322 "http://buttercup-shopping.com/category.id=GIFTSABF2NDHED&SDISLAFF10ADFF10 HTTP 1.1" 404 3322 "http://buttercup-shopping.com/category.id=GIFTST188ponduct\_id=ST188ponduct\_id=ST188ponduct\_id=ST188ponduct\_id=ST188ponduct\_id=ST188ponduct\_id=ST188ponduct\_id=ST188ponduct\_id=ST188ponduct\_id=ST188ponduct\_id=ST188ponduct\_id=ST188ponduct\_id=ST188ponduct\_id=ST188ponduct\_id=ST189ponduct\_id=ST

#### Data acquisition (lower layers)

• MeTeOR






law if it is \$1. Then

alarm\_sources]

"severe tachycardia",

"severe bradycardia"."")

#### **Results**





G&JSESSIONID=SD105L8F /oldlink?item\_id=Estategory /oldlink?item\_id=Estategory /oldlink?item\_id=Estategory /oldlink?item\_id=Estategory /oldlink?item\_id=Estategory /oldlink?item\_id=Estategory .do?action 1871 "GET 1d=FLOWERS&JSE

#### Data acquisition (lower layers)

#### Splunk

index=<index> source=<source> Pleth{}!=null
| eval Pleth0=mvindex('Pleth{}',0)
| where Pleth0!=2047
| eval counters=mvrange(0,32)
| eval fields=mvzip('Pleth{}',counters)
| mvexpand fields
| rex field=fields "(?<Pleth>.),(?<counter>.)"
| eval \_time=\_time + counter/128
| chart first(Pleth) by \_time

#### -EKG

screen?product id=FL-DSH-01&JSH

index=<index> source=<source> ECG{}!=null
| eval ecg0=mvindex('ECG{}',0)
| where ecg0>-40
| eval counters=mvrange(0,64)
| eval fields=mvzip('ECG{}',counters)
| mvexpand fields
| rex field=fields "(?<ecg>.),(?<counter>.)"
| eval \_time=\_time + counter/256
| chart first(ecg) by \_time

index=perseus-json_alarms.Alarm_P_0.code!=null
eval alarm_codes=""   foreach alarms.Alarm_P*.code [eval alarm_codes='< <field>&gt;' + "," + alarm_codes]   makemv delim="," alarm_codes</field>
eval alarm_sources=""   foreach alarms.Alarm_P*.source [eval alarm_sources='< <field>&gt;' + "," + alarm_sources   makemv delim="," alarm_sources</field>
eval alarm_cs = mvzip(alarm_codes, alarm_sources)   rex field=source ".\ <b>d{8}.(?<source_machine>.</source_machine></b> ).\d{4}-\d\d-\d\d"   eval alarm_csS = mvzip(alarm_cs, source_machine)
transaction alarm_csS maxpause=5   eval alarm_csdedup = mvdedup(alarm_csS)
eval alarm_csdfHR130e=if(match(alarm_csdedup, "NOM_EVT_ECG_TACHY_EXTREME,NOM_ECG_CARD_BEAT_RATE"),"severe tachycardia","")   foreach alarm_csdfHR130e [eval MPA=if(len(alarm_csdfHR130e)>0, '< <field>&gt;', MPA)]</field>
eval alarm_csdfHR40e=if(match(alarm_csdedup, "NOM_EVT_ECG_BRADY_EXTREME,NOM_ECG_CARD_BEAT_RATE"),"severe bradycardia","")   foreach alarm_csdfHR40e [eval MPA=if(len(alarm_csdfHR40e)>0, '< <field>&gt;', MPA)]</field>
eval alarm_csdfBP200=if(match(alarm_csdedup, "NOM_EVT_HI,NOM_PRESS_BLD_NONINV_SYS"),"hypertension","")   foreach alarm_csdfBP200 [eval MPA=if(len(alarm_csdfBP200)>0, '< <field>&gt;', MPA)]</field>
eval alarm_csdfBP90=if(match(alarm_csdedup, "NOM_EVT_LO,NOM_PRESS_BLD_NONINV_SYS"),"hypotension","")   foreach alarm_csdfBP90 [eval MPA=if(len(alarm_csdfBP90)>0, '< <field>&gt;', MPA)]</field>
eval alarm_csdfSpO289I=if(match(alarm_csdedup, "NOM_EVT_LO,NOM_PULS_OXIM_SAT_O2_*"), "hypoxia","")   foreach alarm_csdfSpO289I [eval MPA=if(len(alarm_csdfSpO289I)>0, '< <field>&gt;', MPA)]</field>
eval alarm_csdfSpO289d=if(match(alarm_csdedup, "NOM_EVT_DESAT,NOM_PULS_OXIM_SAT_O2_*"), "hypoxia","")   foreach alarm_csdfSpO289d [eval MPA=if(len(alarm_csdfSpO289d)>0, '< <field>&gt;', MPA)]</field>
timechart span=15min values(MPA) by source_machine limit=15 (edited)

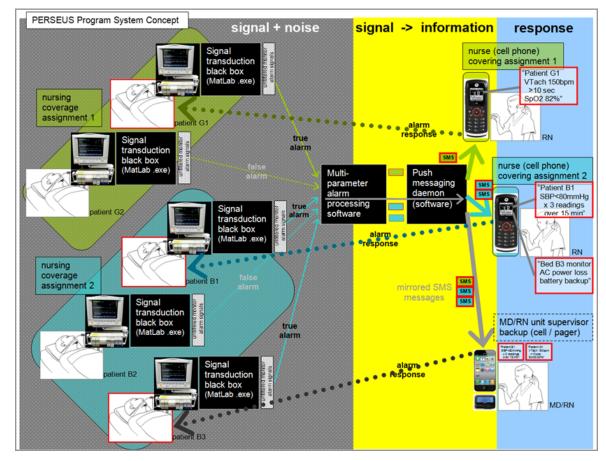
#### • ELK stack (Elastic Search, Logstash, Kibana) open source



#### Data analytics

Bedside clinical informatics applications 

10:56:156] "GET /product.screen?product\_id=FL-DSH-01&JSESSIONID=SD5SL7FF000 322)" 468 175 + /oldlink?item id=FCT\_768\SESSIONID=SD5SL9FF1ADFF3 HTTP 1.1"



200 1318



.conf2017

#### **Results**

#### Data analytics

• Predictive functions

√ 75 events (12	/7/16 7:26:00.000	PM to 12/7/16 7:27	:15.000 PM) No Event	Sampling ~	Job 🗸 🛛 II	 ⊥ 📮 Verl	bose Mode 🗸	
Events (75)	Patterns	Statistics (7)	Visualization					
* Line Chart	✓ ✓Format ✓							
120							_	
110							-	
100							-	
90								
50								
80								
70							-	
60							— AvgSpO2	
50							— predSpO2	

#### Data analytics

• Associated applications

Y\_id=GIFTS&JSESSIONID=SD1SL4FF10ADFF10 HTTP

SIONID=SD5SL9FF1ADFF3 HTTP 1.1

200 13

/product.screen?product id=FL-DSH-01&JSESSIONID=SD15L4FF10ADFF10 /old1.screen?product id=FL-DSH-01&JSESSIONID=SD5SL7FF6ADFF9 / /old1.screen?product id=FL-DSH-01&JSESSIONID=SD5SL7FF6ADFF9

A1	* *	XV	$f_{m{x}} \mid$ winc	Search	Pivot	Reports	Alerts	Dashboards
	Α	В	С					
1	window	b0	e50	PPG	Graph			Edit 🗸 🔰
2	segment_sta	11.31.24	11.34.21	110	orupri			
3	A_RR_start	0:00:10		Subject				
4	A_RR_durati	0:00:20						
5	A_HR_start	0:00:50		s24				
6	A_HR_durati	0:00:10						
	B_RR_start	0:00:20						
	B_RR_durati			VSC A	greement	for s24		
	B_HR_start	0:00:20						
	B_RR_durati			200				
	C_start	0:00:30						•
	C_duration	0:00:30						
	D_start	0:00:50						
	D_duration	0:00:10		100				
	E_start	0:00:00					~	
	E_duration	0:01:00	0:01:0					and a second
17							$\sim$	
18			_	<				
19				N				11:30 AM 11:40 AM
20			_					Thu Jul 28
21								2016
22								_time



### Data acquisitionData analytics

(5.2017 update)

#### PERSEUS Program (Phase I) Medical Technology Interface- Open / Research [MeTeOR] Toolbox Concept (Intel NUC-based example) Device data System status / messages System alarms Local PC / Processor Patient ADT Server PC / Software x86 architecture (e.g., Core i3, Celeron) (admission / Operating system Push messaging software Informatics discharge / Microsoft Windows PC Heartbeat software transfer) data Biomedical testers Linux Databasing software Cloud services Output communications HR/HRV Medical devices EKG waveforms Wireless 802.11 (mixed) Displays Diagnostic vs. SpO2 / waveforms Ethernet (RJ-45) Email / SMS RR / pleth waveforms therapeutic vs. Software EMR's / EHR's NIBP Temp (core other) Input interfaces Output interfaces mixed use MatLab .exe TBD FTP (multi-parametric Legacy vs. new Medical decisionintelligent alerts ABP waveforms Single function PCIe slot] le slot Other TBD support systems CO Bluetooth Bluetooth vs. multi-functio <u>\_\_\_\_</u> В CVP waveforms Networks Wireless 802.11 [mixed] /ireless 802.11 (m Stand-alone vs. PAP waveforms ?Thunderbolt (DisplayPort) Thunderbolt Printers PCWP waveforms networked 6B 3.0 USB 3.0 RSS feeds USB-Ethernet (RJ-45) USB-Ethernet (RJ-45) Infusion characteristics Storage devices i USB-parallel (IEEE-1284) USB-serial (RS-232 (medication, volume, USB-SATA/IDE media concentration, rate) USB-serial (RS-232) Anesthesia machine Webpages / Web Video data servers Laboratory data ?DisplayPort (bedside and lab) HDMI Effectors Neurocritical care data USB-video (DisplayLink) To be developed (BtO2, CBP, EEG waveform, ICP) and others (07/Jan 18:10:57:153] "GET /category.screen?category\_id=GIFTS&ISESSIONID=SDISL4FF10ADFF10 HTTP 1.1" 404 720 "http://buttercup-shopp... [07/Jan 18:10:57:123] "GET /Product.screen?category\_id=GIFTS&ISESSIONID=SDISL4FF10ADFF10 HTTP 1.1" 404 720 "http://buttercup-shopping.c luct\_id=Rp\_it\_322)" 46p \_\_GET /Product.screen?product\_id=FL=DSH=01&JSESSIONID=SDISL3FF0ADFF9 HTTP 1.1" 200 1318 "http://buttercup-shopping.c HTmp-id=Rp\_it\_322)" 46p \_\_GET /oldiin=vite=?product\_id=FL=DSH=01&JSESSIONID=SDISL3FF0ADFF9 HTTP 1.1" 200 1318 "http://battercup-shopping.c HTmp-id=Rp\_it\_322)" 46p \_\_GET /oldiin=vite=?product\_id=FL=DSH=01&JSESSIONID=SDISL3FF0ADFF9 HTTP 1.1" 200 1318 "http://battercup-shopping.com/oldiint/ 1000 \_\_der\_id=Rp\_it\_322)" 46p \_\_GET /oldiin=vite=?product\_id=FL=DSH=01&JSESSIONID=SDISL3FF0ADFF9 HTTP 1.1" 200 1318 "http://battercup-shopping.com/oldiint/ 1000 \_\_der\_id=Rp\_it\_322)" 46p \_\_GET /oldiint=vite=?product\_id=FL=DSH=01&JSESSIONID=SDISL3FF0ADFF9 HTTP 1.1" 200 1318 "http://battercup-shopping.com/oldiint/ 1000 \_\_der\_id=Rp\_it\_322)" 46p \_\_GET /oldiint=vite=?product\_id=FL=DSH=01&JSESSIONID=SDISL3FF0ADFF9 HTTP 1.1" 200 1318 "http://battercup-shopping.com/oldiint/ 1000 \_\_der\_id=Rp\_it\_322)" 46p \_\_GET /oldiint=vite=?product\_id=FL=DSH=01&JSESSIONID=SDISL3FF0ADFF9 HTTP 1.1" 200 1318 "http://com/oldiint/ 1000 \_\_der\_id=Rp\_it\_322)" 46p \_\_GET /oldiint=vite=?product\_id=FL=DSH=01&JSESSIONID=SDISL3FF0ADFF9 HTTP 1.1" 200 1318 "http://com/oldiint/ 1000 \_\_der\_id=Rp\_it\_322 = 0.000 \_\_der\_id=Rp\_it\_322 = 0





# Cart #4+:

#### More Splunk!



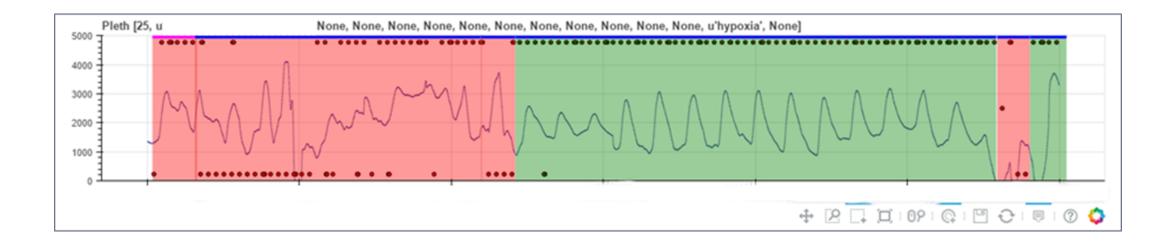
- Research + Development (Phase 3; 2017+)
  - Experimental applications
  - Dissemination





#### Experimental Applications

- Real-time / Near-real-time data processing
  - QoS





#### Experimental Applications

Physiologic datastream acquisition

ry\_id=GIFTS&JSESSIONID=SDISL4FF10ADFF10 duct.screen?product\_id=FL-DSH-01&JSESSIONID=SD15L4FF1@AD5FL7FF6ADFF9 ldlipb3te

ESSIONID=SD55L9FF1ADFF3 HTTP

- NAViGATOR program
  - Non-contact vitals
- Temperature
- Heart rate / pulse
- Respiratory rate
- Pulse oximetry
- Co-oximetry / CO
- Hemoglobin
- Perfusion





#### Experimental Applications

• Delivering more than an Amazon package

Category\_id=GIFTS&JSESSIONID=SD1SL4FF10ADFF10 HTTP /product.screen?product\_id=FL-DSH-01&JSESSIONID=SDSSL7FF6ADFF0 /oldius.screen?product\_id=FL-DSH-01&JSESSIONID=SDSSL7FF6ADFF0 .1"

/oldlink?item id=EST-26&JSESSIONID=SD5SL9FF1ADFF3 HTTP 1.1

200 13:





- Dissemination
  - Open-source hardware and software toolkit
    - Research use (not for clinical or commercial use; EULA)
    - Waveforms: EKG (<3 leads)

SpO2/pleth


invasive (CVP, Aline, ICP)

• Numerics: vital signs (HR, RR, BP, SpO2, Et

Alarms

~99.83% data acquisition (15 beds)

creen?product id=FL-DSH-01&JSE





#### Dissemination

- Open-source hardware and software toolkit
  - Distribution
  - Python-> Windows, Mac, Linux/Raspbian
  - GitHub repository -> AHRQ OCKT



/category.screen?category\_id=GIFTS&ISESSIONID=SDISL4FF10ADFF10 HTTP 1.1" 404 720 "http://buttercup.shopping.com/category.screen?category.scree

#### Dissemination

CLR 1.1 -id=RP-LI-02;

#### De-identified **datasets** (24/7/365 \* 15 bedside monitors)

Unconcerned and the second sec er 1 x00-15.1982-06-25 (de+d) > ] we never per a [ [[Westeen] Theorem Development and a set of a ], "heer all, "heer" all, "heer" all, "heer" all, "heer" all, "set" all, "set" all, "set of a set of time: x00-15.1982-06-25.ide-id) × THREE®' THRE-CONTROLOGY, NOT ALL THRET ALL TERRITIES AND TAIL, THRET ALL THRET ALL THRET AND, THREE AND THRE "NOLECE\_V\_P\_C\_CNT", "state": 0, "code": "NOLEVT\_ECE\_V\_P\_C\_MULTERON", "type": "LOL\_MEL\_P\_AL", "string": ""), "Alarm\_P\_1": ("source": "NOLECE\_TEM et ("timestamp": "1902-06-25711:29:57 et ("timet 🗌 x00-15.1902-06-25(de-d) > [Timeter, 'NEL-6-STILISTS.LINE, 'AC' ALL, 'And MP' ALL, 'ALLEND, 'ALL, 'ALLEND, 'ALL, 'ALLEND', 'ALL', 'ALLEND', 'ALL', 'ALLEND', 'ALL', 'A ("testep" 1982-6-3011399-0399", "(ori will, "best with will, "best ("dest\_p" ("seven house, "spin house, spin house, "spin house, "spin house, spin house, spin house, "spin house, spin house, s ("time: 0 x00.15 1982-06-25 Mead) × "time: {"timestamp": "1982-06-25711:29:59.632000", "time: 00.15.1982-06-25.64e-d) C 005105675 Bed X C Control Co 1 Test test is the set of t All [United] [Unit 9999999999992048, 0.1649999999999204, 0.1 000000074, -0.1900000000000483. -0.19500 N25. 10.070000000 0739. .0.0000000 154. (0.075000 0115. .0.01000 01052. .0.1258 0000000074. .0.210 timestang": "1982-06-25711:30:04.784000", "6C6": [0.244999999999 99999926, 0.179 99488, 0.0099 000000TA 0 170 999926, 0.154 99443, 0.11499 0176 @ 054M timestand": "1982.06.25711:10:06.800000", "ECC": cull. "weart sate" Testistion stati al, talensi: all, talensi: all, testistion stati all, testi: all, testisti all, talensi: all, "1982-06-25711:10:06.800000", "ECG": null, "weart Rate": null "timestamo": "1983-06-2571110:06.000000", "(CG": null, "meant sate": null, "seconstic sate": null, "sinwp": ("meant sate": null, "seconstic side resource": ("meant sate": null, "sinwp": ("meant sate": null, "sinwp: ("meant sate": null, "sinwp": ("meant sate": null, "sinwp: ("meant sate": null, "sinwp: "sinwp: ("meant sate": null, "sinwp: ("meant sate: null, "sinwp: ("meant sate": null, "sinwp: ("meant sate": null, "sinwp: ("meant sate: "meant sate": null, "sinwp: ("meant sate: "meant sate: "me THELELEY, THELE-STILLISE, ANNOW, YOY: (A. INNOVANIESSI, A. LINNOVANIESSI, A. LINN 19999999999574, @.@599 99999517, 0.0691 9999999318, 0,0749 999999574, 0.05999 099999999517, 0.03999999999999284, 0.044999999999946, 0.03999999 9999204, 0.0049999 e185, -0.340000000000185, -0.330000000 0054, -0,33000000 054, -0.35500000000004, -0.3500000000 0005, -0.32500 1054, -0.3150000 483, -0,33000000 NNCE. -0.9250 "1982-06-25711:30:07.824000", "ECG": null, "Heart Rate" 73, "Respiration Rate": 47, "alarms": null, "Airway": ("Respiration Rate": null, "etCO2": null) 1983-4-STHLBHCLAMMY, 1021 ALL PARE MART 20, "All Part Mart" 20, "A The Determinant of the set of the "1902-06-25711:30:06.576000", "ECG": (0.3799999 19834, 0.379999999 346 MB C lnk≻ 1886-0-1911-1886-0-1886-7, 1927 Aul, Swert Herf N, Megloris Herf Al, Slewer Aul, Slewer Y, Pauloris Herf Al, Sterri Aul, Store M, Steri Jan 18:10:57:1231 346 MB ( [r1: ml]], "eos": θ): "MOU\_EOS\_μ\_F\_C\_Cor", "State": θ, "code": "MOU\_EVT\_EOS\_V\_F\_C\_MULTIFORM", "type": "COU\_PEI\_F\_AL", "String": ""}, "Alarm\_F\_L": ("Source": "MOU\_EOS\_U") DOUTC. &::SourceOSYMMINE, 0.229999999999997, 0.2149999999999233, 0.2199999999999154, 0.2149999999999954, 0.21999999999944, 0.20999999999944, 0.2099999999944, 0.2149999999999954, 0.2149999999999944, 0.20999999999944, 0.2000, 0.2 /Jan 18:10:56:156] "GET /product.s Category.screwww. 1, "etco2": null}, "Pleth": null, "\$p02": n
null, "etco2": null}, "Pleth": null, "\$po2 "gos": 0}



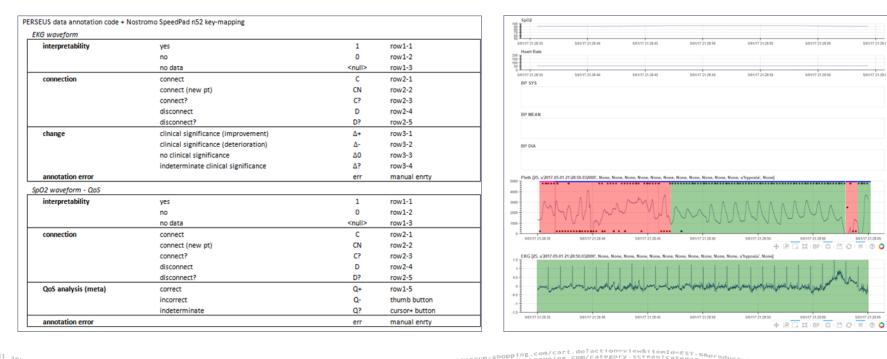
#### Dissemination

De-identified, annotated datasets 

> Y.Screen?category\_id=GIFTS&ISESSIONID=SD1SL4FF10ADFF10 HTTP 1.1 Product /product.screen?product\_id=GIFTS&JSESSIONID=SD1SL4FF10ADFF10H11F 1. T/oldiuct.screen?product\_id=FL-DSN-01&JSESSIONID=SD5L7FF6ADFF0 H11F 200 1316

"GET /oldlink?item id=EST-26&JSESSIONID=SD5SL9FF1ADFF3 HTTP 1.1" 5.17

- ATOMICS (Annotation of Telemetry signals for Medically Important and Clinically Significant events) database
- 15 beds, 50% monitoring -> approx. 100 "red alarms" / day



404

200 1318

404 3322



splunk>

. 101/17 21 2



#### Dissemination

- Open code for real-time / near-real-time <u>data acquisition</u>
  - Open-source alternative to commercial systems for \*research purposes
- Open code for real-time / near-real-time data processing
  - QoS
- Open datasets for <u>playback</u>
  - Critical event replication (e.g., M+M)
    - Accurate, precise, high-resolution physiologic datastreams
  - Device testing
- Open datasets for un-/structured machine learning
  - ED-focused datasets a la PhysioNET (MIT-BIH ; MIMIC-I/II/III)



#### Take Home Points/Lessons Learned

#### Bedside clinical informatics on live (ED) patient datastreams

- Automated monitoring for signals detection
- Automated analyses for algorithm development
- Bedside implementation into clinical workflow is the challenge
  - Device and datastream access in open, safe, meaningful manner:
    - De-identified populational datasets for open sharing (web repositories)
    - Patient-specific datasets with clinical correlates for approved on-site research
  - Device and datastream intervention:
    - Real-time / near-real-time processing at the bedside
    - Integration into existing infrastructure and systems

#### Compute / outcomes in challenging context

- EDs: Busy, stressful, restricted, noisy, malodorous environments
- Providers + patients: Busy, stressed people



#### Research Teams + Co-investigators

- Rhode Island Hospital Medical Simulation Center
  - -> Lifespan Medical Simulation Center
  - Sim core team
    - F.Overly, L.Brown, J.Callahan, J.Taveira, G.Jay
    - D.Werner, M.Jones, J.Devine, S.Marcotte, M.Dannecker, A.Sousa
    - Physician and Nurse Clinical + Simulation Educators
  - Program- / Project-specific Teams
    - TESTPILOT: M.Shapiro, R.Boss, J.Dunbar, R.Sciamacco
    - SimCode: D.Lindquist, I.Jenouri, K.Dushay, D.Haze, J.Foggle, D.Tammaro
    - CIRRUS: R.AI-Rasheed
    - CREW: J.Schoen
    - STORM: B.Choi, N.Asselin, C.Pettit





#### Research Teams + Co-investigators

#### ARGUS / PERSEUS Program

- Rhode Island Hospital / Lifespan
  - Rhode Island Hospital Emergency Department
  - S.Chen, M.Luke, I.Gueye, R.Parchuri + team (RIH Biomedical Engineering)
  - Lifespan Information + Network Services
- Brown University
  - D.Merck (3DLab), A.Oyalowo + U.Agrawal (RIH NeuroLOGIC Lab)
- Case Western Reserve University
- Red Forest Consulting (J.Gosbee)
- University of California San Francisco
  - X.Hu + team (Department of Nursing)
- Splunk for Good, Splunk



#### Research Teams + Co-investigators

#### NAViGATOR Program

- Brown University
  - G.Capraro, L.Mercurio (Pedi EM)
  - C.Etebari, K.Luchette
- Philips Healthcare Research, Philips





#### **Other Notable Carts**





ng.com/cart.do?action=view&itemId=EST-68 "http://buttercup om/category.screen?categ :10:57:12] "GET /product.screen?category\_id=GIFTS&ISESSIONID=SDISL4FF1GADEF10 HTTP 1.1" 404 720 "http://buttercup-shopping 4322)" 465 / Jon Content of the state of the s opping. se&itemId=EST quantity&it Id=EST-G&JSESSIONID=SD10SL8FF /oldlink?item\_ screen?category /category

18:10:57.







# Thank You

## Don't forget to rate this session in the .conf2017 mobile app

