


Dashboard Wizardry

Advanced Dashboard Interactivity

Siegfried Puchbauer | Principal Software Engineer

Yuxiang Kou | Software Engineer

September 25, 2017 | Washington, DC




Brought To You By...



Siegfried Puchbauer

- Lead Engineer, Dashboard Team
- Expert in Dashboards, Alerting, JavaScript, and Bowler Hats



Yuxiang Kou

- Software Engineer, Dashboard Team
- Enjoying front-end development in Splunk

Forward-Looking Statements

During the course of this presentation, we may make forward-looking statements regarding future events or the expected performance of the company. We caution you that such statements reflect our current expectations and estimates based on factors currently known to us and that actual events or results could differ materially. For important factors that may cause actual results to differ from those contained in our forward-looking statements, please review our filings with the SEC.

The forward-looking statements made in this presentation are being made as of the time and date of its live presentation. If reviewed after its live presentation, this presentation may not contain current or accurate information. We do not assume any obligation to update any forward looking statements we may make. In addition, any information about our roadmap outlines our general product direction and is subject to change at any time without notice. It is for informational purposes only and shall not be incorporated into any contract or other commitment. Splunk undertakes no obligation either to develop the features or functionality described or to include any such feature or functionality in a future release.

Splunk, Splunk>, Listen to Your Data, The Engine for Machine Data, Splunk Cloud, Splunk Light and SPL are trademarks and registered trademarks of Splunk Inc. in the United States and other countries. All other brand names, product names, or trademarks belong to their respective owners. © 2017 Splunk Inc. All rights reserved.



Prerequisites

- You have created dashboards before
- Knowing SimpleXML is a plus but not required

What you'll learn

- Building Interactive Dashboards
 - (without using JavaScript or CSS)

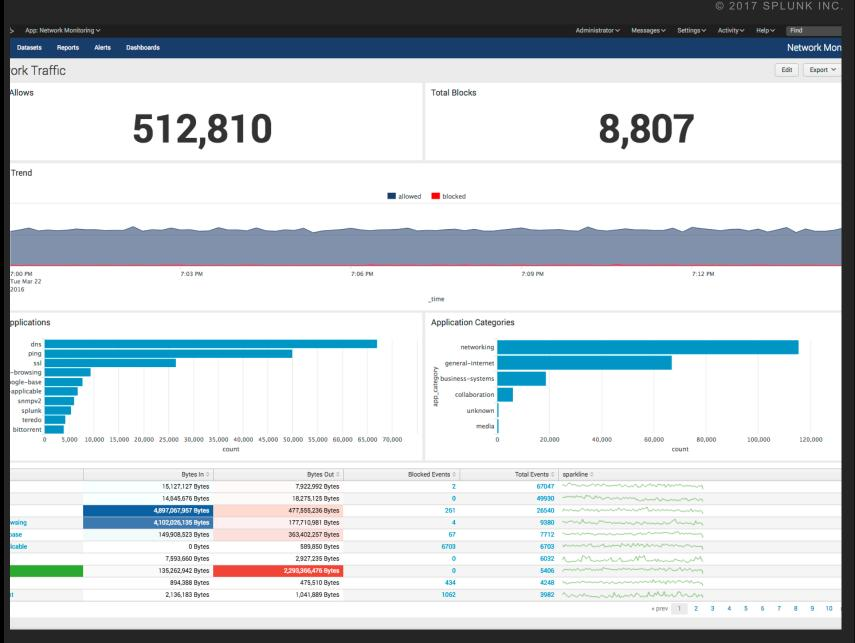


Agenda

- Background
- ▶ Live Example
 - Tokens & Form Inputs
 - Event Handlers
 - Show/Hide Content
 - Search Events
- Wrap-up



What Is A Dashboard?





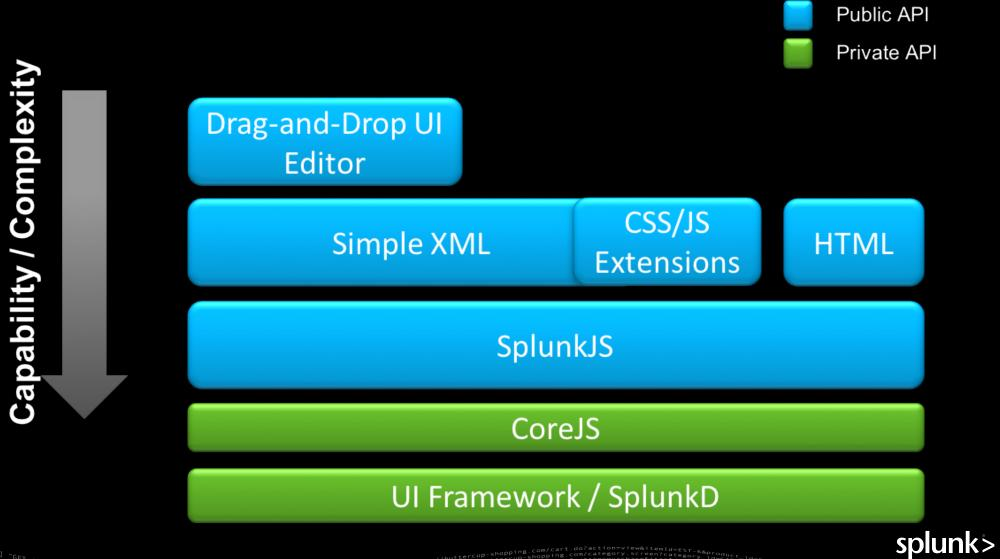
Anatomy Of A Dashboard

```
<form>
  <label>My Dashboard</label>
  <fieldset>
     <input>
        <!- form inputs -->
     </input>
  </fieldset>
  <row>
     <panel>
        <chart>
          <!- ... -->
        </chart>
        <!- ... -->
        </panel>
  </row>
</form>
```

Form Inputs (fieldset / inputs)	
Row Panel Element	Panel Element Element



Dashboard Technology Stack

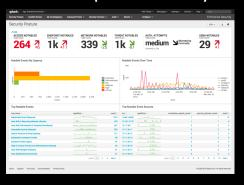




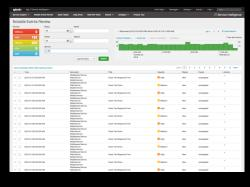
Advanced Dashboards

Premium Solutions

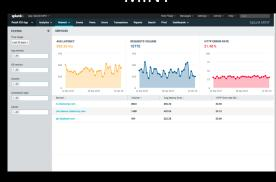
Enterprise Security



IT Service Intelligence



MINT

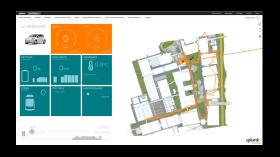


Internal Examples

Sample App



eCars Project



Stadium Project





Reference To Dashboard Fundamentals

Layo	out	Search Managers	Event Managers	Form Inputs	Display Controls	Visualizations	Extensions
• P	Row Panel Element	 Post-process Report Cache Refresh Refresh type Chart annotation** Charge Search Drilldov Selection Init 	SearchDrilldownSelection	TextRadioDropdownCheckboxMultiselectLinkTime	DependsRejectsTrellis	 Events Table Line Area Column Bar Pie Scatter Bubble Single value Radial gauge 	JavaScriptCSSDashboard.jsDashboard.css
			Token Ma	anagement	:	Marker gauge	





Let's Build Some Dashboards!



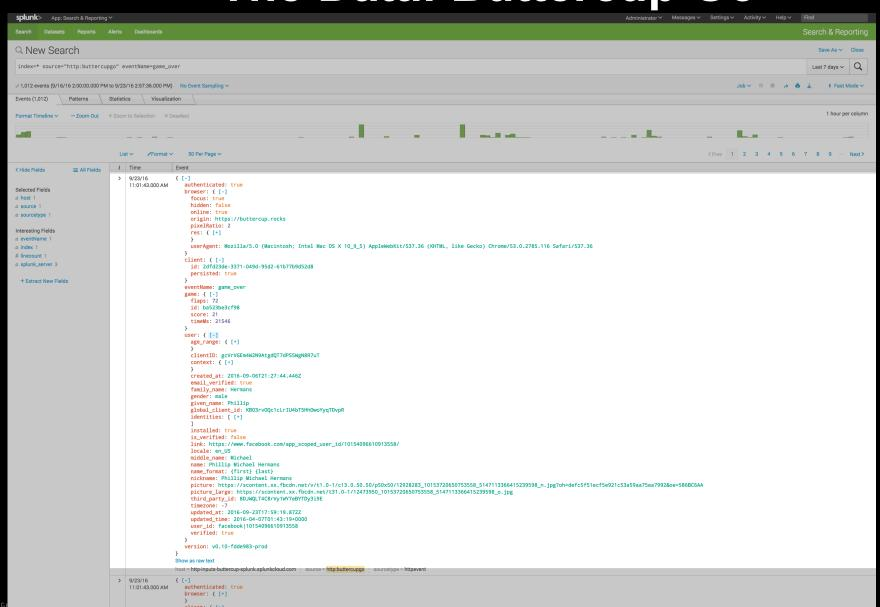
The Data: Buttercup Go

- ► Launched at Splunk .conf2016
 - 1000s of users
 - Overnight sensation!
- Source Data
 - Authentication data
 - Device data
 - In-game event data (click, game start, game over)





The Data: Buttercup Go



56:156| GET /product.screen?roduct_id=GIFTS&JSESSIONID=SDJSLAFFBANIF** 200 1318

"468 125.17 | GIFT /oldlink?item_id=EST-26&JSESSIONID=SDSSL9FF1ADFF3 HTTP 1.1" 200 1318





Building Dashboards

Part I



Tokens

- Automatic data binding
- Variables connecting components and interactions
- ▶ Use in UI or XML





Token Filters

- ► Insert altered/processed value
- ▶ Built-in
 - \$token|s\$ search escape
 - \$token|u\$ URL encode
 - \$token|h\$ HTML escape
 - \$token|n\$ No encoding
- Build your own (in JavaScript)
 - \$token|myfilter\$

Form Input Values And Token Namespaces

- Token Namespaces
 - Default current values of form input fields
 - Submitted submitted values of fields
 - URL submitted form.* tokens persisted
- Refer to namespaces:

\$submitted:driver\$

- \$form.mytoken\$
 - Tokens contain raw form input
- \$mytoken\$
 - After applying prefix, suffix, default value





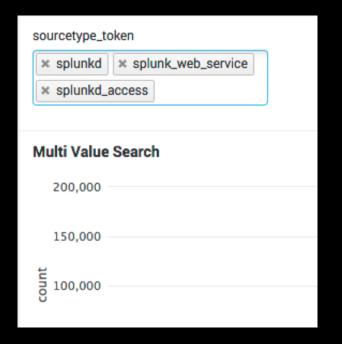
Building Dashboards

Part II



Event Handlers

- Introduce behaviors based on event hooks
 - User initiated events, or search job events







Event Handlers

Types

- Drilldown/condition
 - user clicks on a cell, or bar on a chart
- Input/change
 - user selects a value on a form input
- Selection
 - for line/column/area, user selects a window to zoom into
- Search
 - events come back from a search job (progress, done, error)
- ▶ Init
 - initial page loads; use this to set page tokens



Event Handlers

Configure Behaviors

- Set tokens
- Unset tokens
- ► Link to another page or search
- Evaluate new tokens



Show And Hide Content

- - Hide table by default
 - Show table when \$show_table\$ exists
- - Show table by default
 - Hide table when \$hide_table\$ exists
- Applies to <chart>, , <events>, <row>, <panel>, <input>



Show And Hide Content

Set/Unset Token

- ► In-page drilldown
 - Click on tables/visualizations to set/unset token
- Cascading Form Inputs
 - Change form input value to set/unset token





Building Dashboards

Part III



Wrap-up



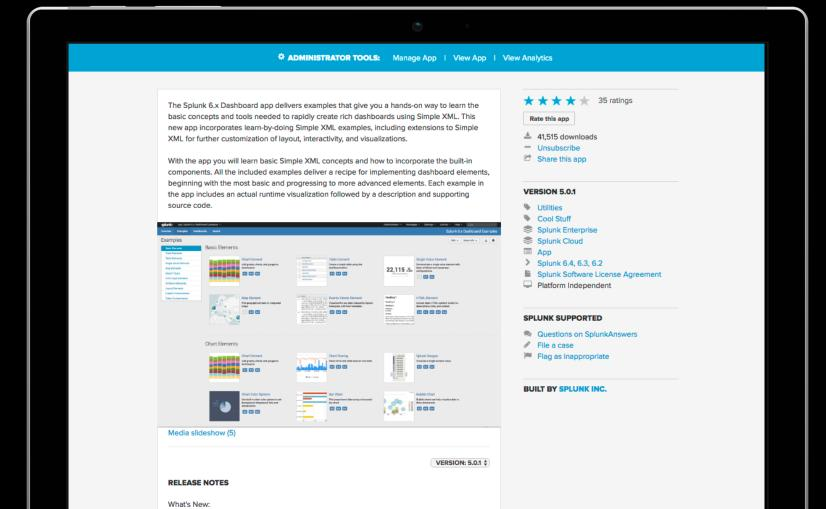


More Information

- Splunk Dashboard Examples
 - https://splunkbase.splunk.com/app/1603/
- Documentation
 - http://docs.splunk.com/Documentation/Splunk/7.0.0/Viz/PanelreferenceforSimplifiedXML



Splunk Dashboard Examples App



- Recipe book for dashboards
- Updated on every release
- ► All kinds of examples
- ▶ Tools



Come Visit – "Ask the Dashboard Expert"

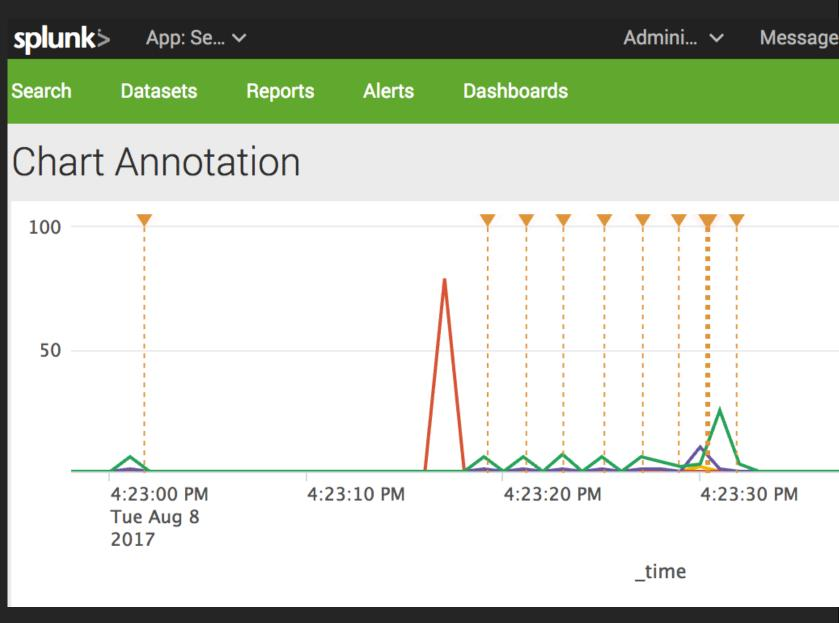
@Dashboard Clinic

- ► For assistance with troublesome dashboards
- ► For migration tips
- ► To brag about something cool you built
- ► To ask questions
- ▶ Or, just to say Hi!



Chart Annotation

New in 7.0







Don't forget to rate this session in the .conf2017 mobile app

